English at LHS -- Y11



English Language

Paper 1 – 1 hour 45 minutes

- A: Exploring fiction [1 fiction extract] (25%)
- B: Narrative and/or descriptive writing (25%)

Paper 2 – 1 hour 45 minutes

- A: Comparing viewpoints
 [2 non-fiction extracts] (25%)
- B: Viewpoint writing (25%)

Spoken Language assessment

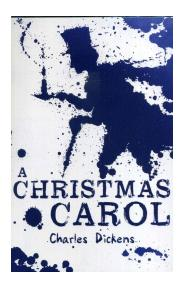
- Complete a speech and answer questions (up to 10 minutes)
- Assessed in class
- Should have been completed in Y9




English Literature

Paper 1 – 1 hour 45 minutes


- A: Macbeth + SPaG (55 mins)
- B: A Christmas Carol (50 mins)






Paper 2 – 2 hours 15 minutes

- A: An Inspector Calls + SPaG (45 mins)
- B: Power and Conflict poetry (45 mins)
- C: Unseen poetry (30 and 15 mins)







Year 11 Overview (dates for 2024-2025)

September - October (5.5 weeks)	Revision: <i>Macbeth</i> and <i>A Christmas Carol</i> Revision: Language P1	
Mon 16 th Oct – Fri 3 rd Nov (2 weeks)	 PPEs – November Literature P1: Macbeth/ACC Language Paper 1 	
November (2 weeks)	Revision Unseen poetry / P&C Students will be issued a 'P&C revision in action' book.	
November to January (7 weeks)	Literature P2 – An Inspector Calls [to be taught] How does Priestley explore themes of social responsibility and what is his message?	
January/February (3 weeks)	Language P2	
Mon 19 th Feb – Fri 1 st Mar (2 weeks)	PPEs – February • Language P2 • Literature P2: AIC, P&C poetry & Unseen	
March to May (8 weeks)	Revision - Language & Literature	
May/June	EXAMS 2024	Language P1: 23rd May Language P2: 6th June



Literature P1: 12th May

Literature P2: 20th May



HOW DO I SUPPORT MY CHILD?

Level 1

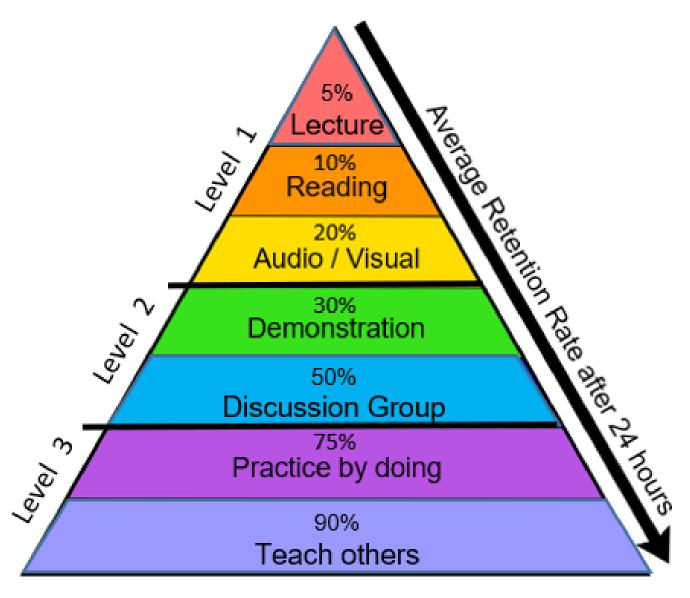
- RED listen to audio recordings, listen to your teacher
- ORANGE read class notes, revision guides, novel(s), poetry, webpage information
- YELLOW watch videos, film adaptations, audiobooks; design a revision video or animation; produce a mind map; draw a diagram

Level 2

- GREEN record yourself and listen to notes, design a revision video or animation, produce a model, break down a topic into steps
- ➤ BLUE hold a revision study group, attend after school sessions, discuss topics with friends, test others and share ideas

Level 3

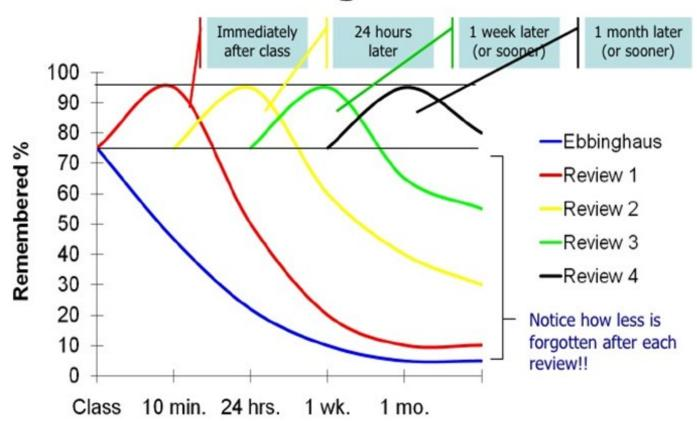
- ➤ INDIGO complete exam-style questions, experiment and find out how things work
- VIOLET explain, demonstrate or model an idea to another person (friend, relative, teacher etc.)

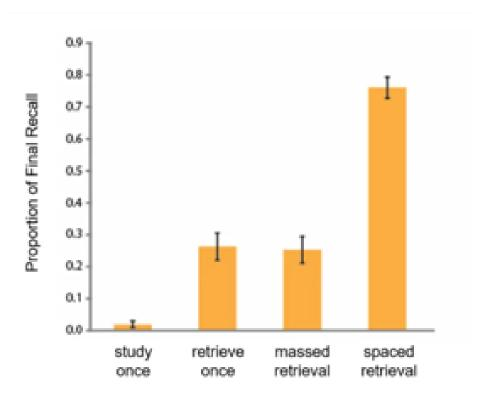




Encourage your child to test out a range of revision activities and space their retrieval/revision

Overcoming the Curve







Re-read literature texts!

Encourage wider reading

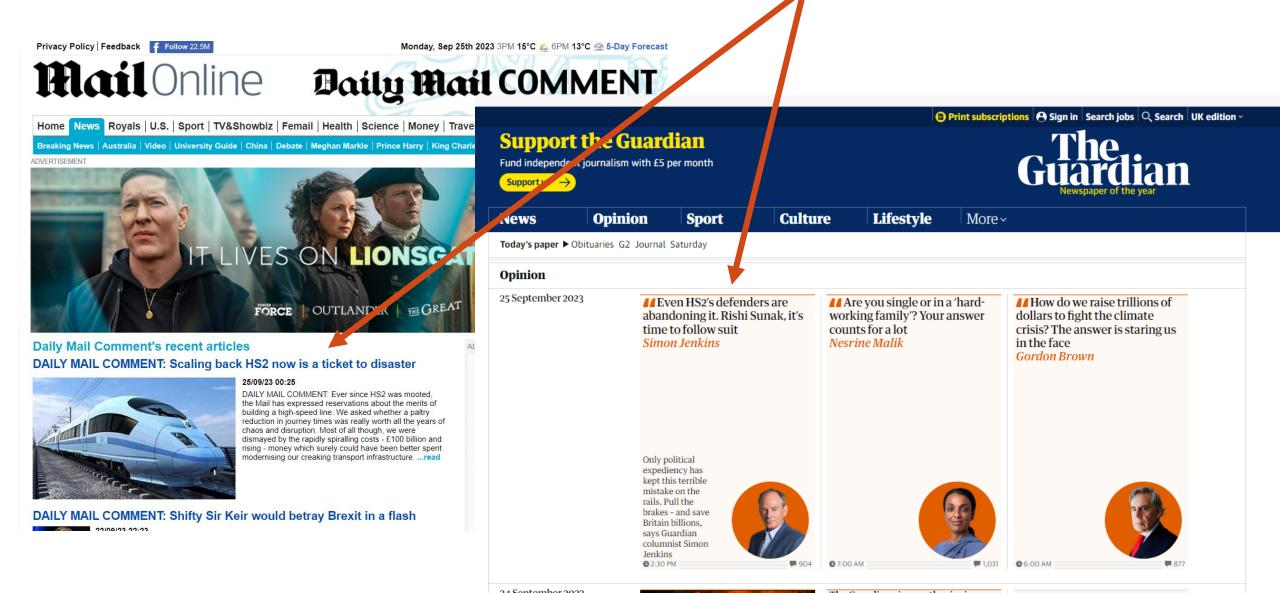
- Fiction texts/extracts (20th/21st century)
 - many available online
 - Non-Fiction-Anthology-Views-from-the-Verge.pdf (douglaswise.co.uk)
 - Fear-Anthology.pdf (douglaswise.co.uk)
 - <u>Literary-Snapshots-PDF-.pdf</u> (douglaswise.co.uk)
 - Narrative-Writing-Anthology.docx (live.com)
 - GCSE (9-1) English Language Unseen 20th and 21st century literary texts (ocr.org.uk)
 - further extracts/tasks will be provided by school
- Non-fiction opinion articles (next slide)



Encourage wider reading (as early as possible)

- Opinion | Theguardian | The Guardian
- Daily Mail Comment | Daily Mail Online

Similar articles from different sources/viewpoints



REVISION WEBSITES

- LHS English Department (google.com)
- Links to YouTube/other sites for each text studied
- Information about the structure of exams/papers
- Links to revision materials/sample papers
- Drama Online Username: 8Hm-2Gh/p9 Password: 1Rc90U5&n#
- <u>Drama Online Macbeth (dramaonlinelibrary.com)</u>
- GCSE Pod
- Seneca
- Macbeth Extracts | Shakespeare's Globe (shakespearesglobe.com)



FLASH CARDS

Why is Macduff an important character in 'Macbeth'?

- He is a married nobleman who is equivalent to Macbeth.
- He abandons his family in order to go to England for the greater good of the country.
- He vows to avenge the deaths of his wife and children
- He offers another perspective on ambition and duty to one's country: he does not allow Macbeth's appearance to fool him.

"Running children in a nightmare heat"

Emotive: makes us consider the innocent victims of war

"Running children in a nightmare heat"

Allusion to very femous "Negatin Girl photo which changed tide of ogistion about Welnern War. Reminds us of power and purpose of war photography. Hell of war. Strong adjective, connotations of children's bad dreams. Distinctive because heat is normally pleasant.

Three key Mr Birling quotes

- "I'm talking as a hardheaded practical man of business"
- 2. "It's my duty to keep labour costs down"
- 3. "I can't accept any responsibility"

"When you durst do it....

...then you were a man" Lady Macbeth

Three A03 context points about Sixteenth century succession and order

- There was great uncertainty about royal succession as Elizabeth I died without children and was reluctant to name a successor.
- James I believed in the divine rights of kings (the king's power came from God).
- Kings of Scotland were traditionally crowned at Scone Palace. Shakespeare uses this for both Macbeth and Malcolm's coronations.

Writing a play that captures the conflict in society and uncertainty, was Shakespeare trying to flatter and appeal to James I's interests? Was Shakespeare's decision to include regicide rather risky?



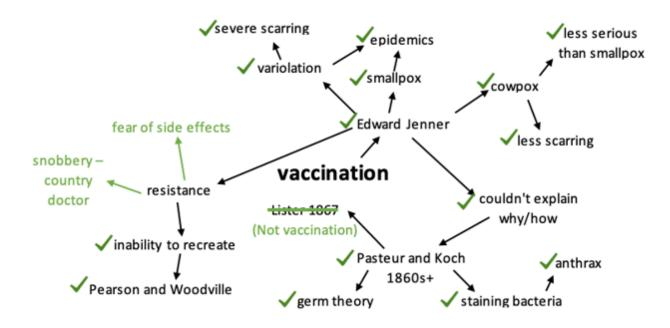
"Will all great Neptune's ocean wash this blood clean from my hands"

Macbeth



KNOWLEDGE DUMP

A knowledge dump is when you write down everything you can remember about a topic. They are a useful tool for finding out what you know and where the gaps are in your knowledge.



When writing knowledge dumps:

Do:

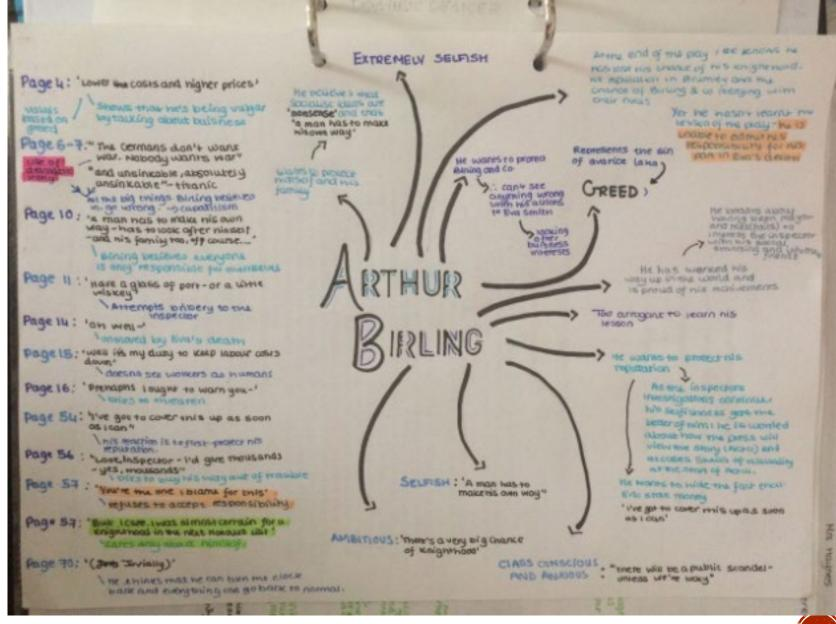
- ✓ ...write from memory.
- ...check what you have written against a textbook or knowledge organiser.
- ...connect information together in a spider diagram format (see below). This will allow you to remember more.

Don't:

- X ...copy information from textbooks and knowledge organisers.
- X ...assume that everything you have written is correct.
- X ...write a list (see below).



MIND WAP



ANNOTATION



Print out two copies of a poem.

Annotate it once using notes and/or a revision guide.


Cover it over.

Annotate a fresh copy **from memory**.

Compare and add in anything you missed in a different colour.

Revisit after a few days/weeks.

TIMELINES



Create a timeline of the key plot points.

Then make one using only **symbols** to represent key events.

Repeat from memory.

