Getting organised for Year 11



Rebecca Whitford

Assistant Headteacher

rwhitford@littleheath.org.uk

<u>Aims</u>

©To identify some strategies to help your child get organised for year 11

©To share some key information that your child should know about each subject they study

©To provide some practical tips for getting organised, which you can share with your child

©To provide you with some example revision schedules



Why?

Before your child even thinks about <u>how</u> to get organised, they should consider <u>why</u> they need to study.

What is motivating them to work?

Do they know what they want to do after their GCSEs?



Education Business Partnership invites your school to attend

DESTINATIONS EXPO WEST BERKSHIRE'S LARGEST INTERACTIVE CAREERS FAIR

This is a fantastic opportunity for your students to meet with and question up to 75 local employers and pathway providers who are actively recruiting young people in the area, right now!

The event is open to Year 11-13 and free coach travel will be provided for West Berkshire & North Hampshire Schools.

"Destinations Expo is so important for students to start engaging with professionals, but also for employers to identify interests from their future workforce."

- Healthcare employer



at Newbury College

Get in touch today by emailing Georgina Curtis-Read on GeorginaCR@ebp.org.uk

The event is free to attend but we ask for a £55 booking fee to secure your preferred timeslot.



Year 11 trip

- Meet local employers and pathway providers
- An excellent opportunity to talk to a range of people about your next steps
- FREE!

If you have not yet submitted the medical consent forms but would like your child to attend, please speak to a member of the KS4 team tonight

How can you help your child to get organised?

Some things to consider:

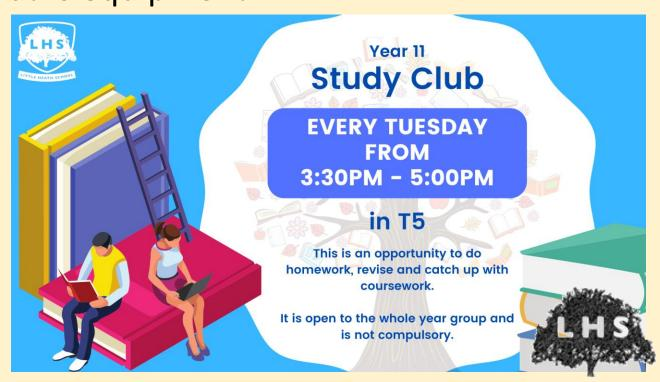
- ✓ Support with organisation + planning how they use their time
- ✓ Support with creating and following a revision timetable
- ✓ Modelling / signposting revision strategies + study skills
- ✓ Ensuring that they have access to the correct equipment + resources
- ✓ Provide access to online study resources



How can you help your child to get organised?

- ✓ A workspace at home where they can work without distractions
- ✓ Pen, pencil, highlighter, ruler, maths equipment
- ✓ Paper / notebook
- ✓ Revision timetable
- ✓ Access to computer / tablet

✓ Year 11 study club!



Advice for Year 11 students For each of your subjects, make sure that you know:

- ✓ All deadlines, if this is a coursework subject
- ✓ Dates of any practical exams, which fall outside the main exam period
- ✓ Dates of your PPEs and final exams
- √ Which exam board / specification you are following
- ✓ Which aspects of the course will be in each exam, and how they are assessed (your teacher will give you PLCs for each subject)
- ✓ Details of any revision / intervention sessions that will be taking place in school
- ✓ Details of any revision materials that have been signposted by your teacher



Personal Learning Checklists (PLCs)

- What are PLCs?
- How should my child use them?


ART AND DESIGN

Unit Name: FMP, including PPE exam piece	Unit Code: 8201C		
Minimum Target Grade:	Aspirational Target Grade:		

KEY: Red = with difficulty Amber = not sure Green = yes

GCSE Re-Cap (Skills and Knowledge)	Red	Amber	Green
AO1:Developing ideas informed by contextual references			
AO2: Experimenting with materials, reviewing and refining ideas			
AO3: Recording from observation			
AO4: Personal Response			

Skills/knowledge/Specification: AQA AO1, 2, 3 and 4.	Red	Amber	Green
Title Page Collage of related artists' work Mind map			
Observational studies in a range of materials and processes. Minimum 6-8 pieces of work, see option sheet for ideas			
Artist research, including; Direct copy of chosen artist's work Written analysis			
Mind map and initial design ideas (X2) for the final piece			
 Further development of an idea. Improve chosen design idea and draw to a better standard. Review and modify. Media testing 			
 Final outcome (s) - this is what you will be doing in the 10 hour exam 			



YEAR 11 INTERVENTIONS



WEEK 1

TUESDAY

(Starting 1st Oct) Science - C2 (Starting 1st Oct) Hospitality & Catering - A7 & A5 (Only up to 22nd Oct)

Study Club - 3:30 - 5pm

WEDNESDAY

MONDAY

(Starting 5th Jan 2025)

TUESDAY

WEEK 2

(Starting 1st Oct) (Starting 1st Oct) lospitality & Catering - A7 & A5

Study Club - 3:30 - 5pm

THURSDAY




WEDNESDAY

(starting 18th Dec) French - Higher - B6

THURSDAY

Advice for Year 11 students - getting organised

- √ Find out when your exams are for each subject during each exam period (PPEs / GCSEs)
- ✓ Put these dates in your calendar
- ✓ If you have more than one exam per subject, check which topics / skills are covered in each paper
- ✓ Block out times when you know you will be busy doing something else.
- ✓ Add in any school-based revision sessions
- ✓ Decide how many hours each day you want to allocate for revision (be realistic — you need a balance of revision, leisure time and rest)




Advice for Year 11 students - getting organised

Once you have planned these elements, you will know how much total revision time you have available to you.

The next step will be to plan out how you use this time

Consider:


- Which subject /paper needs the most revision?
- Why?



Advice for Year 11 students - getting organised

Planning your revision blocks

- ✓ You will want to revise for each paper the day before you take that exam, so put your first revision block for that paper on this date
- ✓ Do the same for all of your exams. Then work backwards, ensuring that you have included revision sessions for each subject
- ✓ If you have a school-based revision session, include this in your plan
- ✓ Chunk your time each day, and vary your subjects
- ✓ Remember to plan in social time and breaks
- ✓ Stick to the plan as much as you can.



Example revision planner

	My weekly revision timetable						
Time	MON	TUES	WEDS	THURS	FRI	SAT	SUN
8am							
9am							
10am							



Example revision planner

My weekly revision timetable							
	MON	TUES	WEDS	THURS	FRI	SAT	SUN
Morning							
Wiorining							
Afternoon							
Evening							

Studying independently

- ✓ Studying at the same time every day helps you build a routine, making it easier to get started
- ✓ Choose a quiet place to work
- ✓ Make sure you have everything you need
- ✓ Do not attempt too much study at once. Start with 15 minutes of study, then a 5-minute break, then another 15 minutes
- ✓ At the end of each session, sit for 1 minute and reflect on your learning. This is a key technique for deep learning.



Using online revision resources













satchel:one





Top tips for using online revision resources

- ✓ Check which exam board + specification you are following
- ✓ Your teacher will signpost specific revision resources that they would like you to use — save all of your logins in one place, to help you stay organised!
- √ There are also lots of really useful videos on YouTube with tips on study skills for GCSE students
- ✓ Each department will signpost the relevant online revision resources Online revision resources.docx
- ✓ Study guide books are also available talk to your class teacher to find out which one is most appropriate for your course



Subject	Website	Additional details
Art	www.satchelone.com	Practical revision resources are set
		on SatchelOne by your class
		teacher
Business and	www.senecalearning.com	Access this website using your
Economics		school email for revision activities
		that are course and topic specific.
	www.drive.google.com	Access this website using your
		school email. Browse the folders
		that have supporting resources on
		everything from structure support
		to past papers and course PowerPoints
Child Davidson and		TOWER SHIELD
Child Development	www.satchelone.com	A revision textbook is available
		from your class teacher
Design and Technology	www.senecalearning.com GCSEPod	
	www.bbc.co.uk/bitesize	
Drama	https://www.dramaonlinelibrary.com	Here are our log in details for
Drama	nttps://www.dramaonlinelibrary.com	Drama Online which is where
		students can access the digital
		recording of Peter Pan which they
		are answering a 30-mark question
		on in their exam.
		on in their exam.
		•Username: 8Hm-2Gh/p9
		Password: 1Rc90U5&n#
English	www.senecalearning.com	Range of activities for a both
	GCSEPod	language and literature
	https://www.dramaonlinelibrary.com	Access to theatre performances
		for some texts (details under
	https://sites.google.com/view/lhsenglis	Drama)
	hdepartment/home	We have a range of resources and
		lots of links to a range of videos
		and websites to support learning
		(From April Y9 to Y11)
Geography	www.senecalearning.com	Access this website using your
		school email
History	<u>History at LHS (google.com)</u>	The LHS History department
		website has lots of useful revision
		resources for the GCSE course.

IT and Computer	aPavisian.	Access these websites using your	
IT and Computer Science	eRevision	Access these websites using your school email	
Science	www.senecalearning.com		
	www.isaaccomputerscience.org	Access this website by following the link from Google Classroom	
1	CCCCD-4		
Languages	GCSEPod	GCSEpod has lots of short videos	
		on key grammar points, as well as	
		on each of the GCSE themes with	
		key vocab revision.	
	1.00	BBC bitesize is particularly good	
	www.bbc.co.uk/bitesize	for independent listening practice	
		as the listening transcripts are on	
		there to support students when	
		self-marking.	
Mathematics	www.corbettmaths.com		
	www.drfrostmaths.com		
Music	www.focusonsound.com	Students have all been given their	
		login details by their class teacher.	
		This website gives students access	
		to online lessons and tests.	
Physical Education	GCSEPod	Search for OCR PE GCSE on	
	www.bbc.co.uk/bitesize	YouTube – there are lots of	
	https://www.youtube.com/	revision videos for our course	
Religious Education	Religious Studies GCSE Revision	The LHS RE website contains past	
	(google.com)	papers, full department-written	
		revision guides - one for each unit	
		- and links to further resources	
		online.	
	www.satchelone.com	A bank of over 600 multiple choice	
		quiz questions which have been	
		written to match the revision	
		guides; they are set for	
		homework, and again in advance	
		of PPEs and exams.	
Science	www.KayScience.com	Username: firstnamelastname374	
		Password: same as username, until pupil changes it when first logging in	
	mrmerryscalculations.com/RP.php	This website is useful for all practical knowledge	H S

Any questions?

